JANUARYMEETING2020~OFFICE

10 Years and Counting!!! Nobody in Lee County Sells More Real Estate Than RE/MAX REALTY TEAM




2019 December Top Producer

Allie Duenas, \$2.4 Million



December Top Team

Team Bader, \$3.1 Million

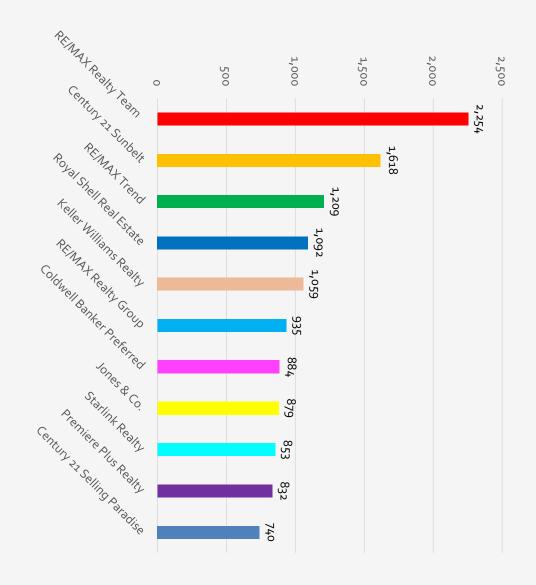


Top Offices in Lee County

December 2019
Top Three:

RE/MAX Realty Team

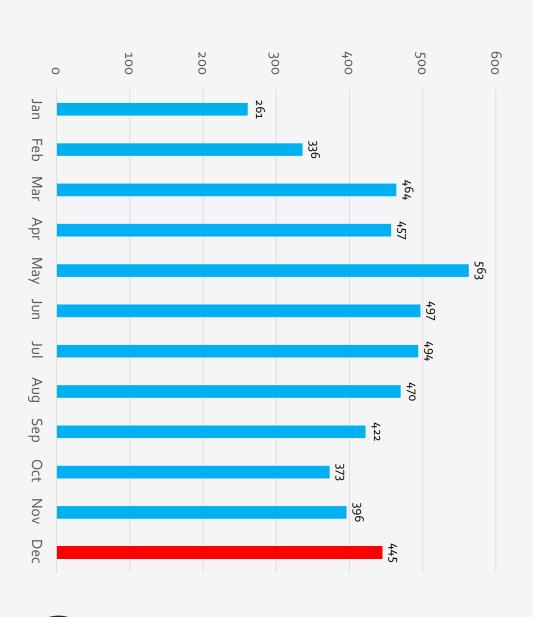
175 Century 21 Sunbelt 128 Starlink Realty 107



2019 Cape Coral Closed Single Family Homes

Active SF Homes 1,708 Total Sales for

2019: 5,431

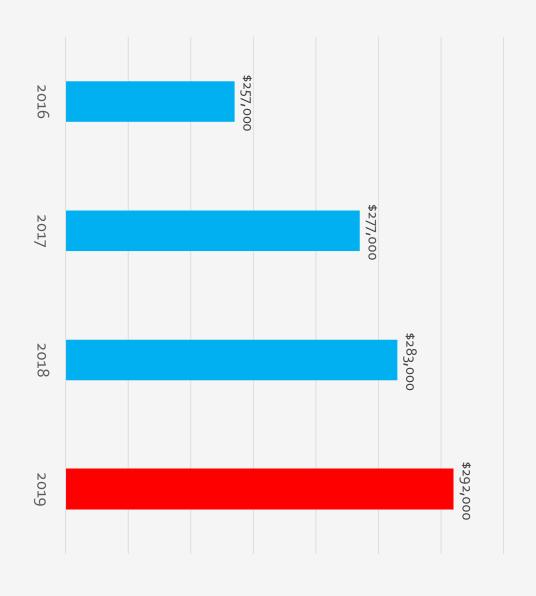


Cape Coral Annual Home Prices

Annual Appreciation:

2016-2017: +8%

2017-2018: +2% 2018-2019: 3%



Cape Coral Home Statistics

Percentage Increase +155% Home Prices Today: \$306,000

Home Prices at Bottom of Market:

\$120,000 (Dec. 2010)

Home Prices at Last Peak: \$378,000 (Jan. 2006)

How Far From Last Peak: \$72,000

ComparisonHome Price Lee County December 2019

Cape Coral

\$306,000

Fort Myers \$334,000 N. Fort Myers \$244,000

Bonita & Estero

Lehigh Acres \$557,000

\$189,000

Home Prices Lee County Water frontDecember Non-2019

Cape Coral

\$234,000

Fort Myers \$286,000

N. Fort Myers \$222,000

Bonita & Estero

\$418,000

Lehigh Acres

\$186,000

Home Prices Gulf Access Lee County December 2019

Cape Coral

\$510,000

Fort Myers \$595,000

N. Fort Myers

\$258,000

Bonita & Estero

\$707,000

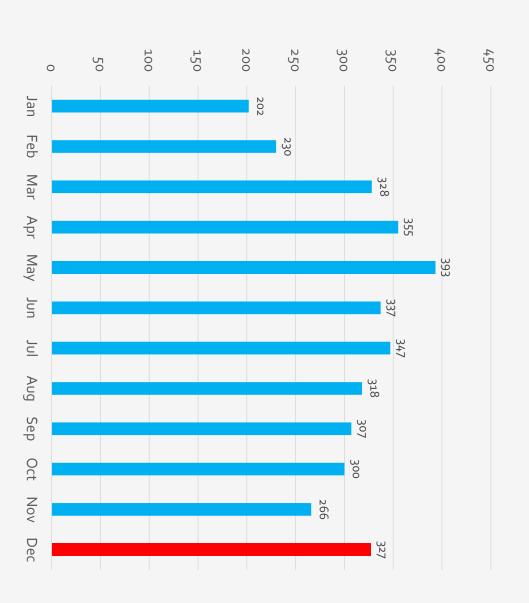
Closed Single Family Homes 2019

Total Sales for 1,237

2019: 3,884





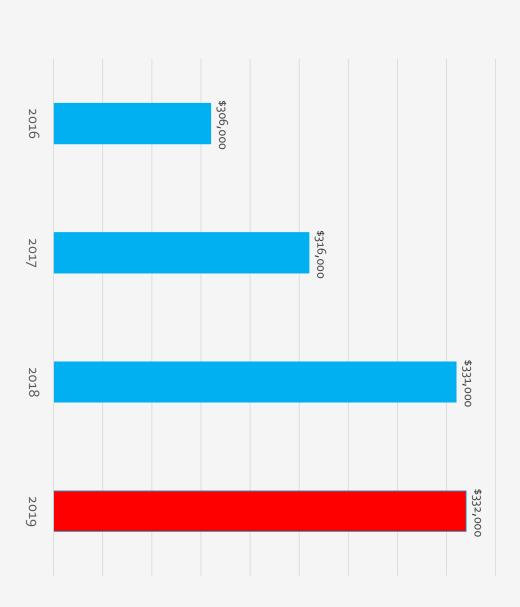


Home Prices Fort Myers Annual

Annual Appreciation:

2016-2017: +3%

2018-2019:.003% 2017-2018: +5%

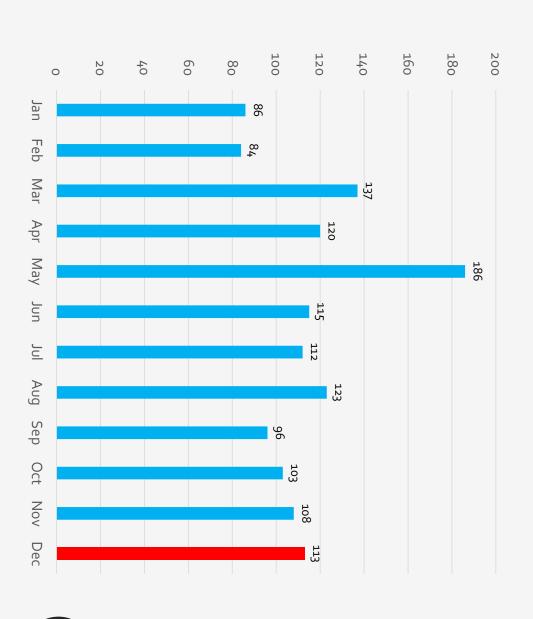


2019

Bonita Estero Closed Single Family Homes

Active SF Homes 706

Total Sales for 2019: 1,447

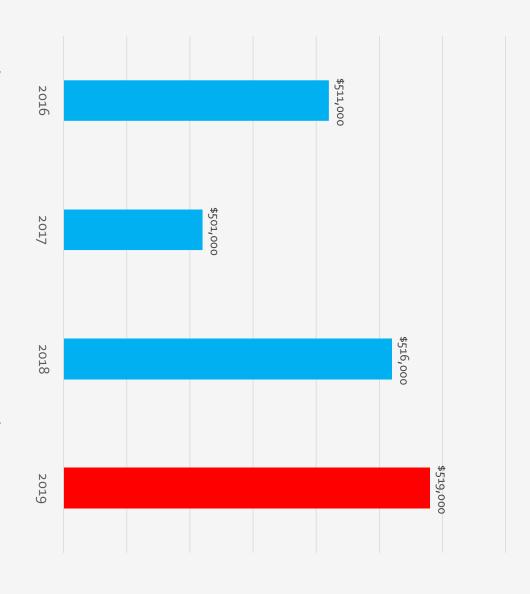


Bonita Estero Annual Home Prices

Annual Appreciation:

2016-2017: -2% 2017-2018: +3%

2018-2019: .005%



Where your Focus goes, your Energy flows! #WTLB



CTRL + ALT + DEL

Control yourself Alter your thinking Delete negativity

THANK YOU COMING!

10 Years and Counting!!! Nobody in Lee County Sells More Real Estate Than RE/MAX REALTY TEAM

