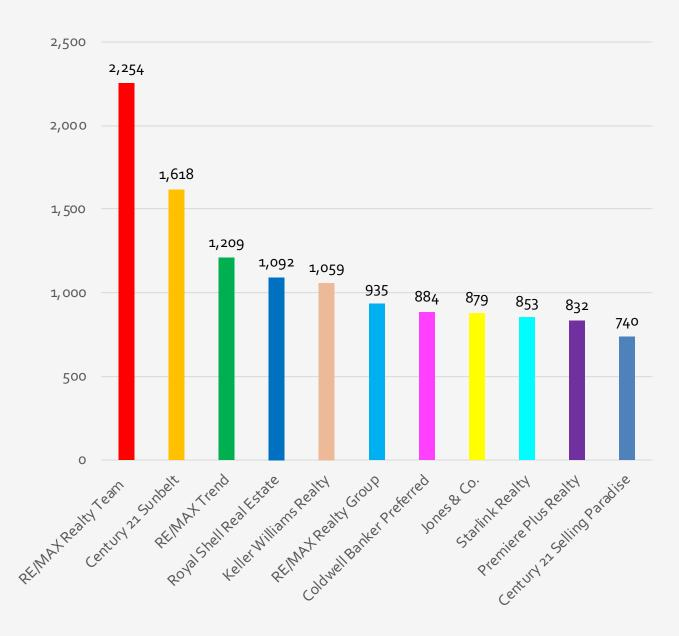
JANUARY 2020 OFFICE MEETING



2019 Top Offices in Lee County

December 2019 Top Three: RE/MAX Realty Team 175 Century 21 Sunbelt 128 Starlink Realty 107

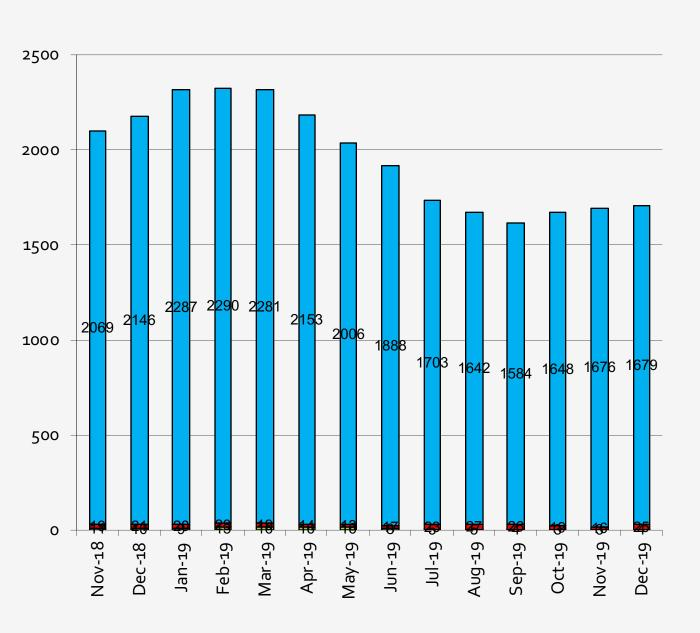


Nobody in Lee County Sells More Real Estate Than RE/MAX REALTY TEAM 10 Years and Counting!!!

2019 Cape Coral Active Single Family Homes

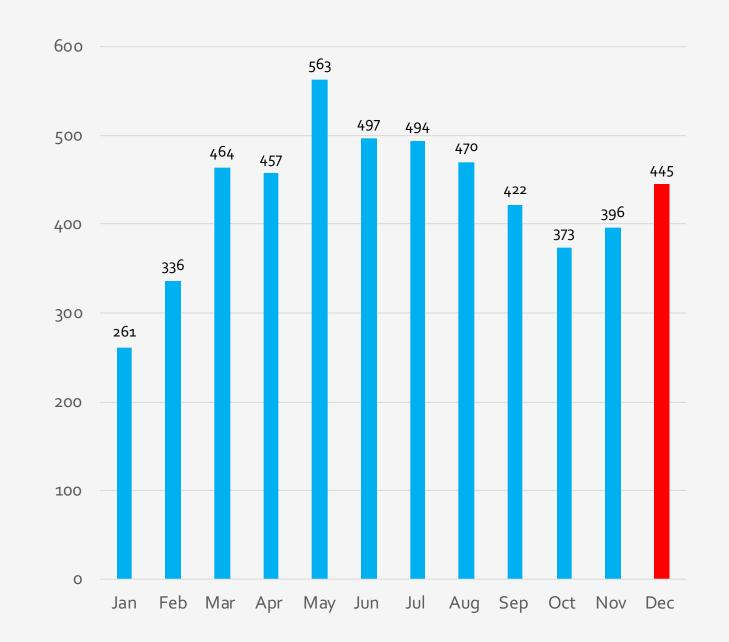
Active SF Homes 1,708

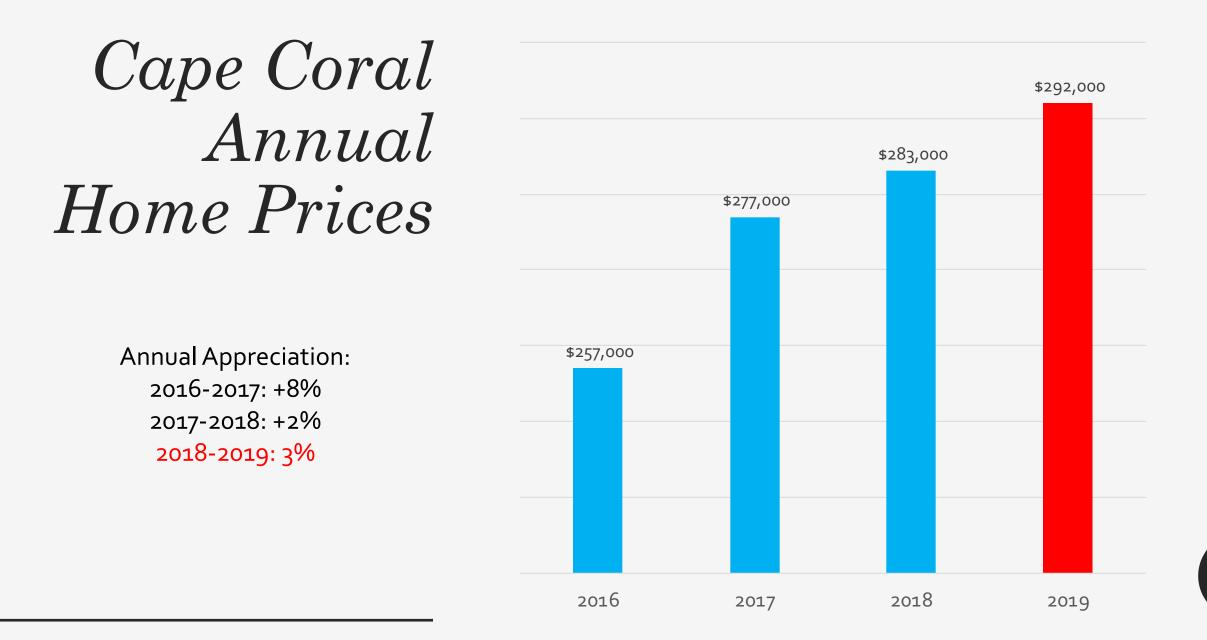




2019 Cape Coral Closed Single Family Homes

Active SF Homes 1,708 Total Sales for 2019: 6,119





2019 Cape Coral Home Statistics

Home Prices at Bottom of Market: \$120,000 (Dec. 2010)

> Home Prices at Last Peak: \$378,000 (Jan. 2006)

How Far From Last Peak: \$72,000

Percentage Increase +155% Home Prices Today: \$306,000

[•] Nobody in Lee County Sells More Real Estate Than RE/MAX REALTY TEAM 10 Years and Counting!!!

Lee County Home Price Comparison December 2019

Cape Coral \$306,000 **Fort Myers** \$334,000 **N. Fort Myers** \$244,000 Bonita & Estero \$557,000 Lehigh Acres \$189,000

[•] Nobody in Lee County Sells More Real Estate Than RE/MAX REALTY TEAM 10 Years and Counting!!!

Lee County Non-Waterfront Home Prices December 2019

Cape Coral \$234,000 Fort Myers \$286,000 **N. Fort Myers** \$222,000 Bonita & Estero \$418,000 Lehigh Acres \$186,000

[•] Nobody in Lee County Sells More Real Estate Than RE/MAX REALTY TEAM 10 Years and Counting!!!

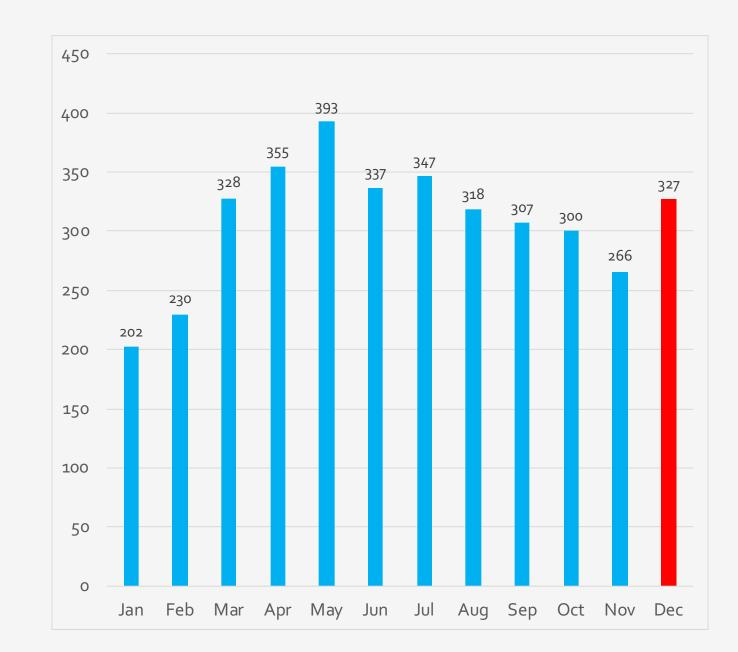
Lee County Gulf Access Home Prices December 2019

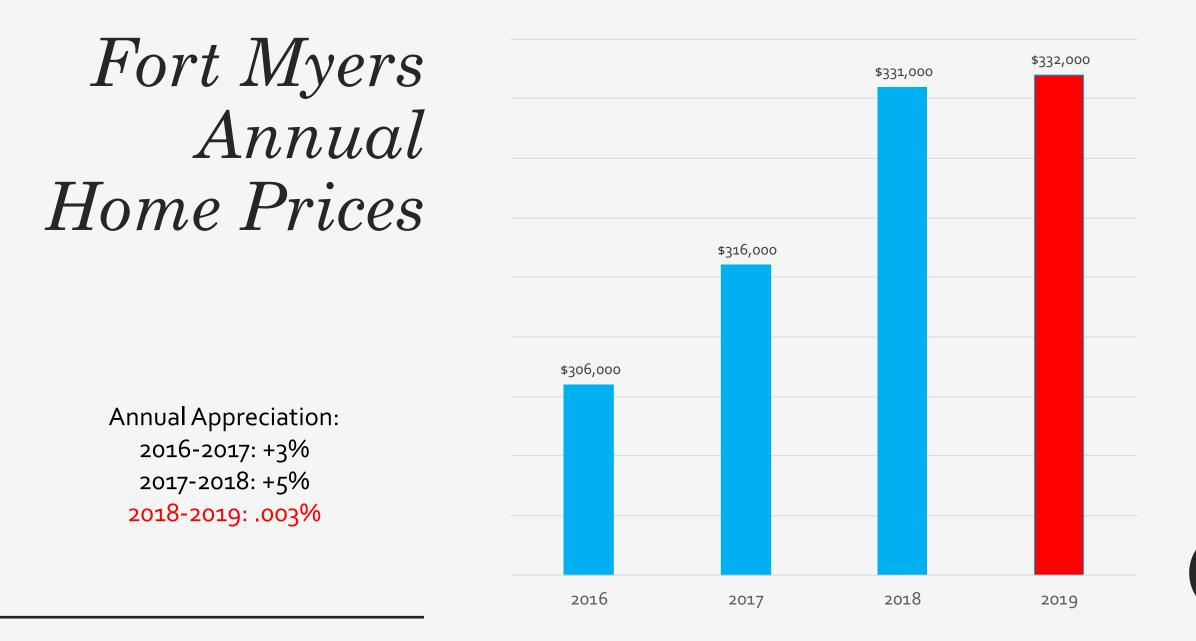
Cape Coral \$510,000 Fort Myers \$595,000 N. Fort Myers \$258,000 Bonita & Estero \$707,000

[•] Nobody in Lee County Sells More Real Estate Than RE/MAX REALTY TEAM 10 Years and Counting!!!

2019 Fort Myers Closed Single Family Homes

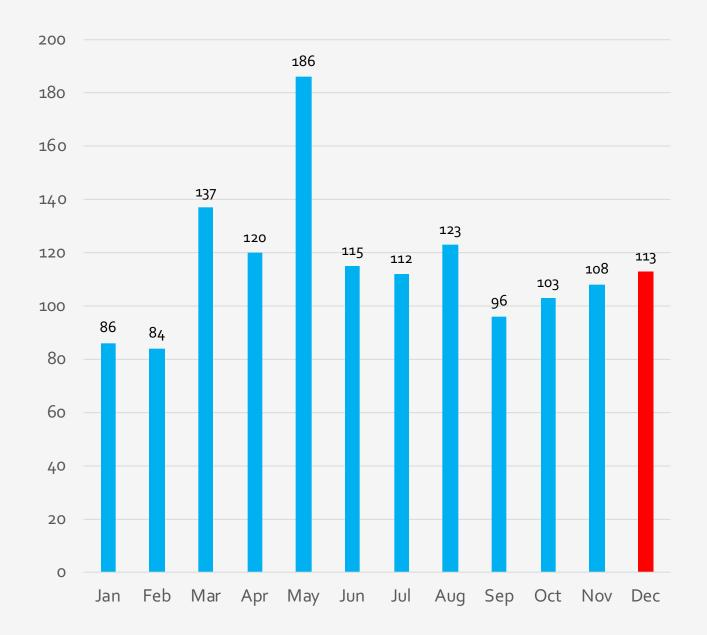
Active SF Homes 1,237 Total Sales for 2019: 7,890





2019 Bonita Estero Closed Single Family Homes

Active SF Homes 706 Total Sales for 2019: 3,310





THANK YOU FOR COMING!

